
Module Spotlight Loan Management

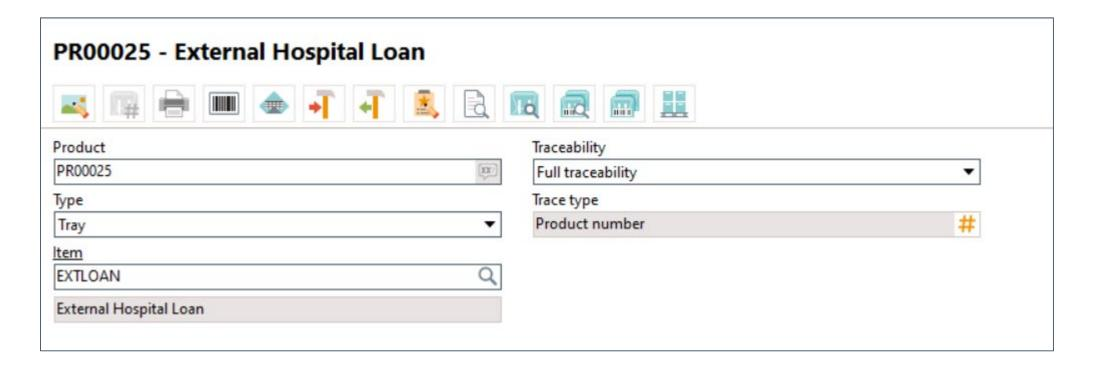


Various ways to currently manage loans



Current Loan Management

Level 1 - Generic Loan Products

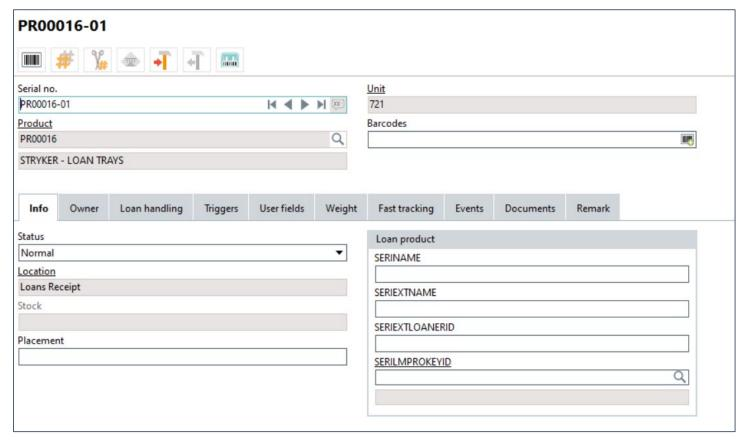


Pack Units > Return/Wash > Pack Units > Sterilize > Store > Patient > Return/Wash > Send to loan company or re-use



Current Loan Management

Level 2 - Generic Product Serials



Return to company by recording an event or dispatch to company customer

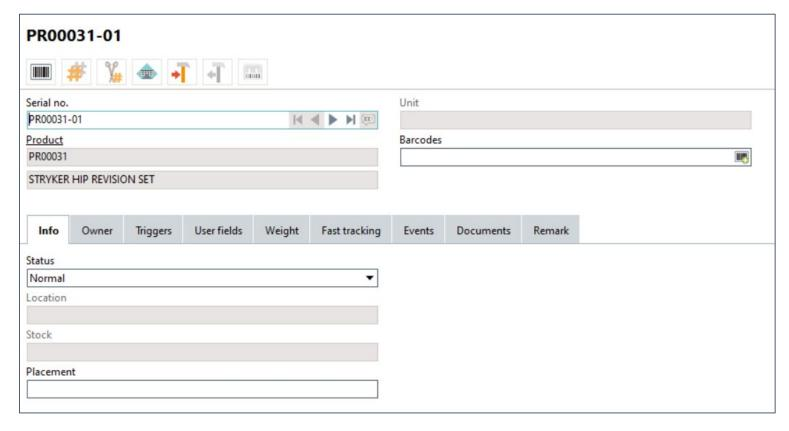


Return/Wash > Pack Units > Sterilize > Store > Patient > Return/Wash > Sterilize > Send to loan company or re-use



Current Loan Management

Level 3 - Specific Product Serials



Return to company by recording an event or dispatch to company customer

Return/Wash > Pack Units > Sterilize > Store > Patient > Return/Wash > Sterilize > Send to loan company or re-use



New Loans Functionality

External loaner interface

Origin

- Growing global demand to handle loaners better
- Dedicated "loaner systems" in the US drive competition

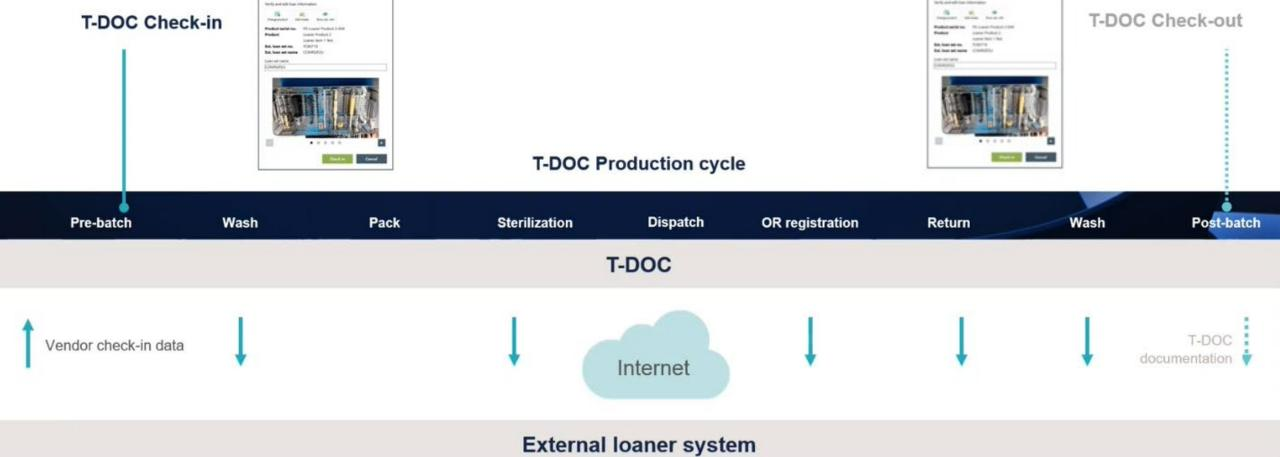
Value

- Improved handling of loaners with integration to the largest loaner systems in the US
- Complete tracking of loaner products in T-DOC with much less work
- Preparation for: A simple stand-alone loaner solution in T-DOC





Workflow





Loan Workflow

Pack loan

Follow the T-DOC packing instruction for loans and reprocessing.

Receive Ioan

In T-DOC, register your predefined product serial number in the prewash area.

Send your loaner back

After use and reprocessing, return your loan following the return instruction for loans.

Loan in stock

Easily identify the loan equipment in your stock. Make sure they're marked LOAN on the T-DOC label.

Loan in OR

Link and trace the loaner to your patient combining the T-DOC unit number and patient number.

Implants and #LOT numbers in OR

Perform patient registration for your implants and related LOT numbers with T-DOC.



Loaner check-in

Can be performed at:

- Return
- Washer Pre-batch
- Used with Product Serials

Check in loan set

Check in loan set

Verify and edit loan information






Product serial no. PR00016-01
Product PR00016

STRYKER - LOAN TRAYS

Ext. loan set no. PR00016-01
Ext. loan set name PR00016-01

Loan set name

STRYKER HIP REVISION SET 01 - DR DONNELLY, PATIENT 569



Check in

Cancel



Loaner check-out

Can be performed at:

- Return
- Wash Post Batch
- Washer Pre-batch
- Pack
- Prepare
- Can set to automatically check out after return or wash

Check out loan set

Check out loan set

Verify loan information



Unit 993


Product serial no. PR00016-01 Product PR00016

STRYKER - LOAN TRAYS

Ext. loan set no. PR00016-01
Ext. loan set name PR00016-01

Loan set name

STRYKER HIP REVISION SET 01 - DR DONNELLY, PATIENT 569



)

Check out

Cancel



Loaner Management Profiles

